

HOLIDAYS HOMEWORK

Class LKG

Session 2023-2024





Hot sizzling summer reminds us of the time, To break free and bask in the warm sunshine.

There's a burst of activities without minding the scorching heat,
When friends are making merry and relishing the ice cream treat

So blend enjoyment with learning and introspection,

To fresh glory and attain perfection.

Summer vacation is the best and fruitful time for nurturing creativity. A variety of fun-filled activities and worksheets are given to be attempted during summer break. The major emphasis is laid on 'Learning by doing'. Attempt the assignments neatly and beautify them by providing required illustrations.

Let's spend these holidays creating a nurturing and stimulating environment filled with fun, frolic and learning.

Have an enjoyable Summer Break!

Dear Parents

Kindly note the following instructions carefully:-

- *Take the printouts (coloured or black and white) of all the worksheets, make a folder and help your ward to complete the worksheets in a creative manner. Let them enjoy the worksheets given for the fun.
- * Do the written work neatly in a separate 3 in 1 notebook.
- *HOLIDAYS HOMEWORK should be submitted by July 13, 2023.

Care and concern -

- *Water the plants daily.
- *Feed the birds & stray animals with grains, food and freshwater.
- * Learn to Listen.
- *Have at least two meals together with your children. Teach them the hard work of farmer & ask them not to waste the food.
- * Let them take their own plates after every meal to make them learn the dignity of labour.



Let's unbox the Treasure fun chest

Creative Corner- Art and craft activities give kids a sense of achievement and allow them to take pride in their work which builds confidence. It improves their coordination and fine motor skills.

Task 1

*Make a 3D model of any means of transport according to the given Roll No's.

Roll no 1 to 15 - Land Transport

Roll no. 16 to 30 - Water Transport

Roll no. 31 to 45 - Air Transport









Task 2

 Take any waste bottle, decorate it using decorative material of your choice and give it a unique look depicting your creativity.



Fresh up your day with yummy dessert- Fruits are an excellent source of essential vitamins and minerals. It gives you energy and boost your immunity. Let's make this summer sweet and chilled with yummy dessert like fruit cream.



Science Experiment FLOATING

Floating is a fun science concept for children to explore. It invites the children to play, experiment and explore how and why different objects float into the water.

•Ensure that child must observe the whole experiment.





Listening & Speaking Skill- It's time to tell the story to your kids to hone their listening skills by asking the open ended questions. For the same, the link is given below-

Story- Sam and his bad habits

https://youtu.be/KoQQDNS1rW0

- Q 1.Why the man was worried?
- Q2 .Where did the man go to find the solution?
- Q3 .What did the wise man ask to do?
- Q 4. Was the boy able to pull out the small plant?
- Q5 .What is the moral of the story?

https://youtu.be/v6yqrNv9oEl

कहानी - मीठी नींद

प्र:1 राजा क्यों उदास था ?

प्र:2 ऋषि ने राजा को कहाँ चलने को कहा ?

प्र:3 ऋषि ने राजा को जंगल में क्या करने को कहा ?

प्र:4 राजा को नींद कैसे आ गई ?

प्र:5 इस कहानी से हमें क्या शिक्षा मिलती है ?





English – page no. 2 to 13

Hindi - अअ:

Writing Skills-

English- A to L (5 pages)

Hindi – अ,आ, ਤ, ऊ,इ,ई,अਂ,अ: (5 pages)

Numeracy -

Math- 0-20 (5pages)

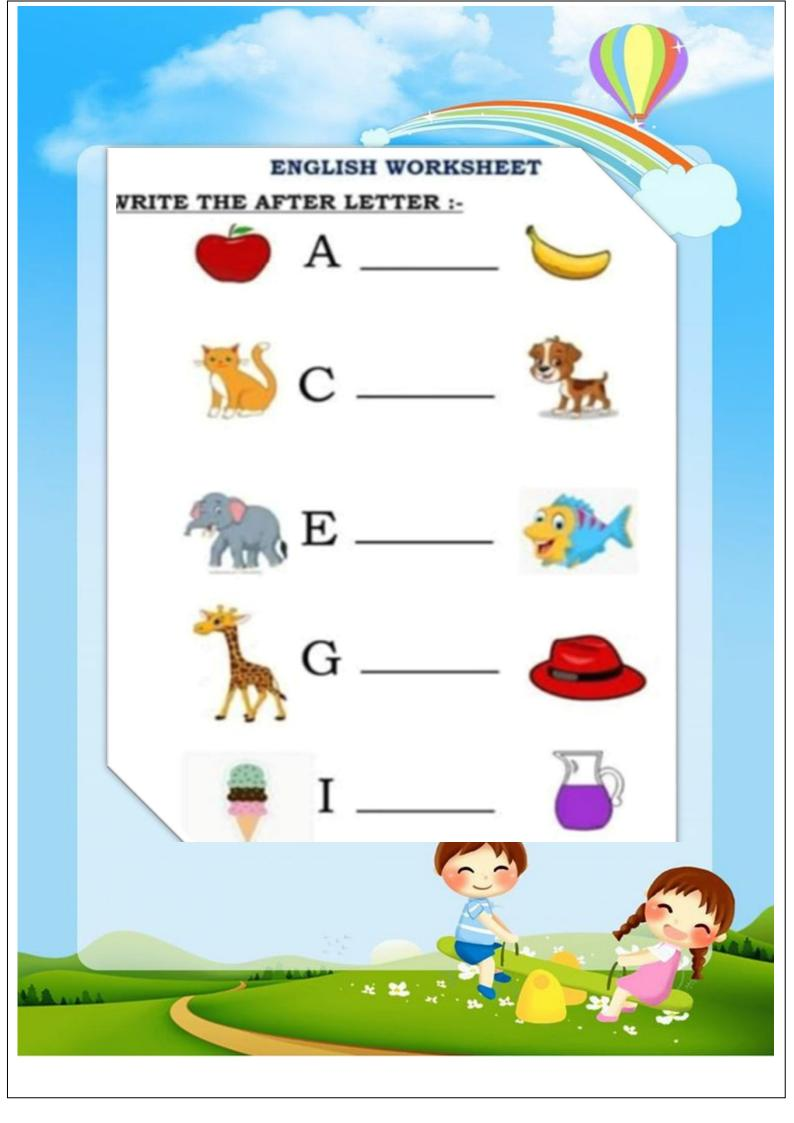
(Do this work in three in one notebook)

COMPETITION AFTER VACATION

Prepare your word for Toy Description Competition to be held on July 29, 2023. Presentation, Voice modulation, Confidence flow of speech will be considered.

(Language should be English)

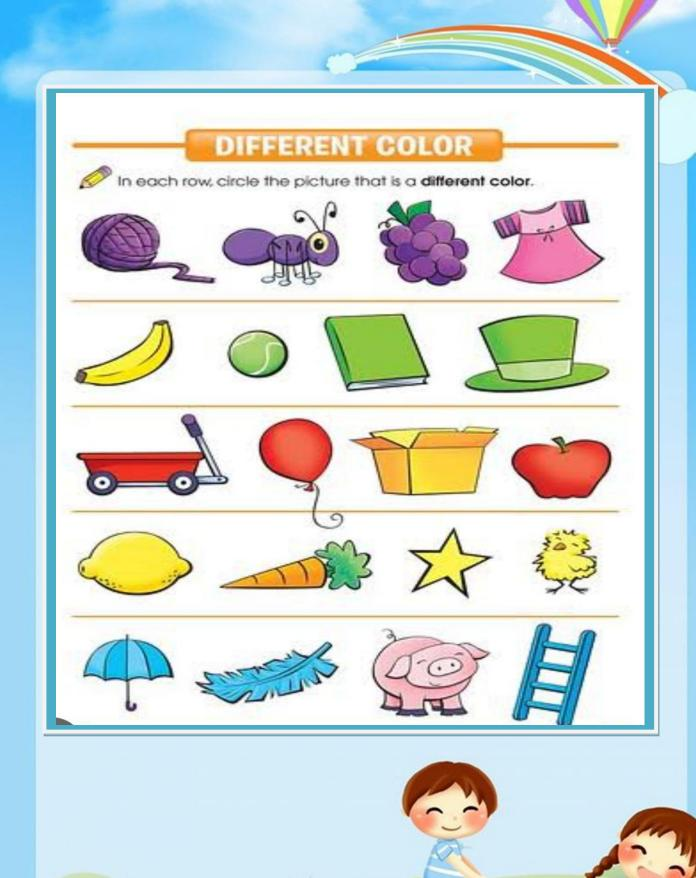


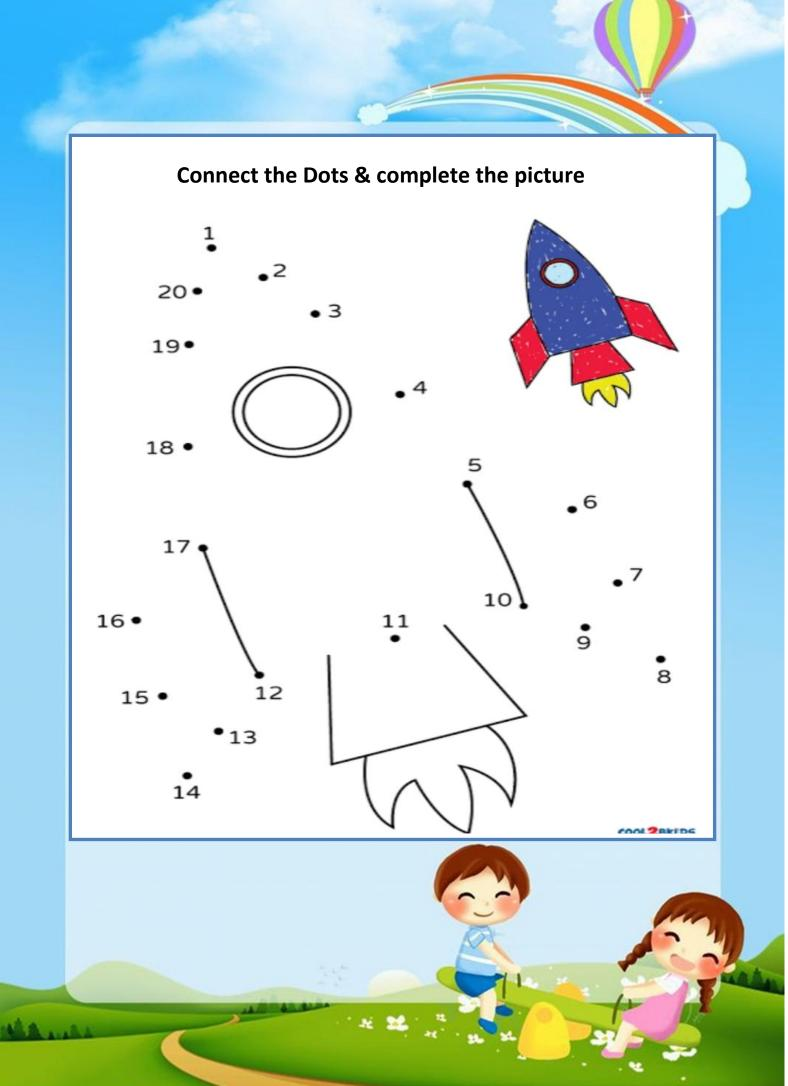


Color only the fruits





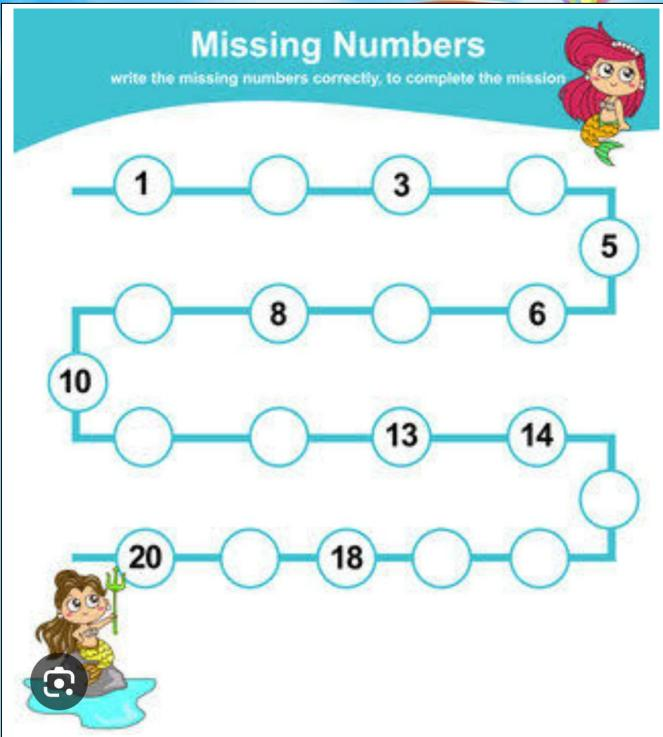




Find the path from 1 to 10"

×	*	8	7	7	6	1	5
		10	9	8	5	5	2
10	7	8	9	2	4	3	2
9	9	6	1	7	5	1	1
9	7	2	9	6	4	14	
6	5	1	7	5	2		









नाम:-

दिनांक:-



मिलान करो और चित्र में रंग भरो



www.globalkidsindianschool.org

91NUJ31AB002

व्यावसायिक उपयोग के लिए नहीं



चित्र पहचान कर सही अक्षर लिखो



BIO-ORGANIC TEA COMPOST

Organic manure is the best fertiliser for the plants. Let's make Tea manure at home using simple steps from waste tea leaves.

- *Wash and dry the tea leaves in the sieve itself.
- *Turn the topsoil a bit, add your tea leaves and cover it with soil again.
- *You can add 4-5 teaspoons to each plant once in ten days.



Let's converse in English-

- · How are you? I am fine, Thank you.
- I am thirsty, please give me water.
- I am hungry, please give me fruit/food.
- I have finished my work / food.
- Please open/close my bottle, bag, tiffin.
- Please switch on /off the light /fan.

Dear Kiddos

Hope your summer is filled with reading, writing, hand full of creativity and most of all.....fun!!!!!

WISH YOU A SAFE & HEALTHY SUMMER.



